

FY17 Preliminary Education & General Budget Starting the Discussion

Jeffrey E. Hecker

Executive Vice President for Academic Affairs & Provost

Susan J. Hunter

President

November 9, 2015

Claire Strickland

Chief Business Officer

Ryan Low

System CFO

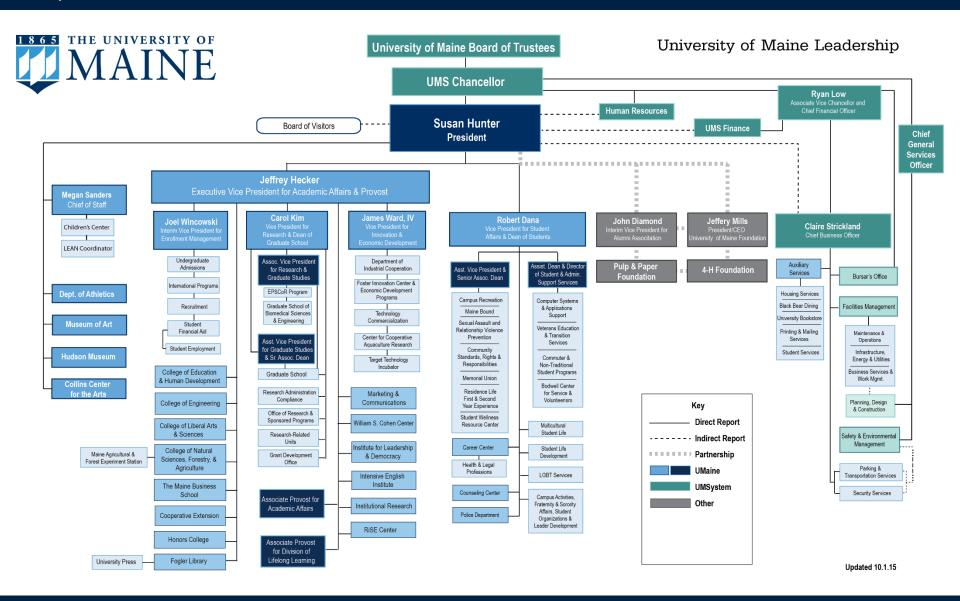


Agenda

- Organizational Chart
- Key Principles
- Timeline FY2017 & FY2018
- Enrollment Changes Historical & Projected
- Preliminary Enrollment Plan for Fall 2016
- FY2016 New England Land Grant Prices
- FY16 E&G Budget
- FY17 Projected Costs & Revenue Adjustments
- Next Steps



Organizational Chart



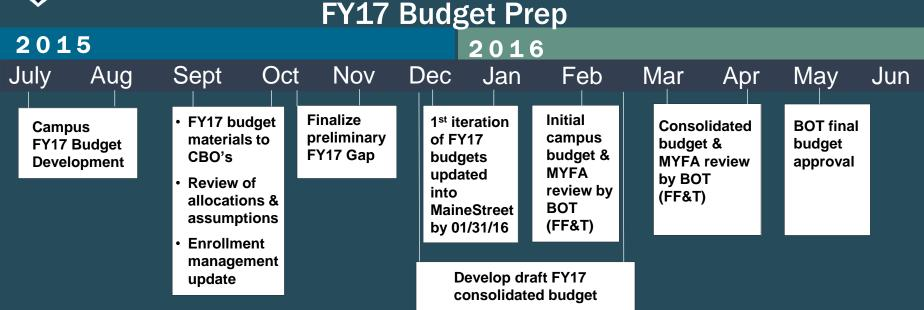


Key principles in decision making

- Principles and process will be transparent
- Feedback/input will be encouraged throughout the budget development process
- Not solely a budget reduction exercise. Balance reductions with investments in key areas related to the university's strategic priorities
- Minimize the impact on student learning, research, and enrollment
- Minimize impact on employees



Key Dates - Timeline



FY18 Unified Budget



Implement new policies required under unified budget model



Enrollment Data

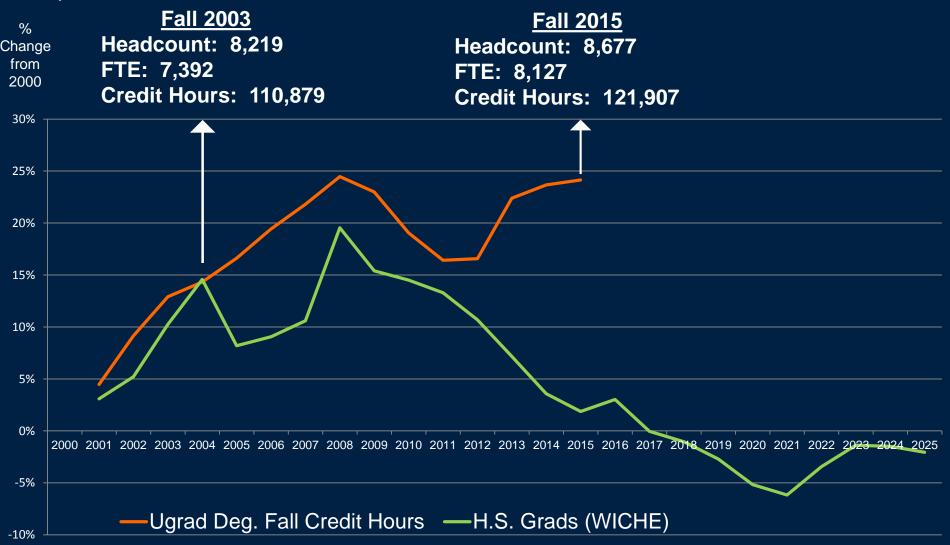
CREDIT HOUR ENROLLMENT CHANGES

Fall Census Data



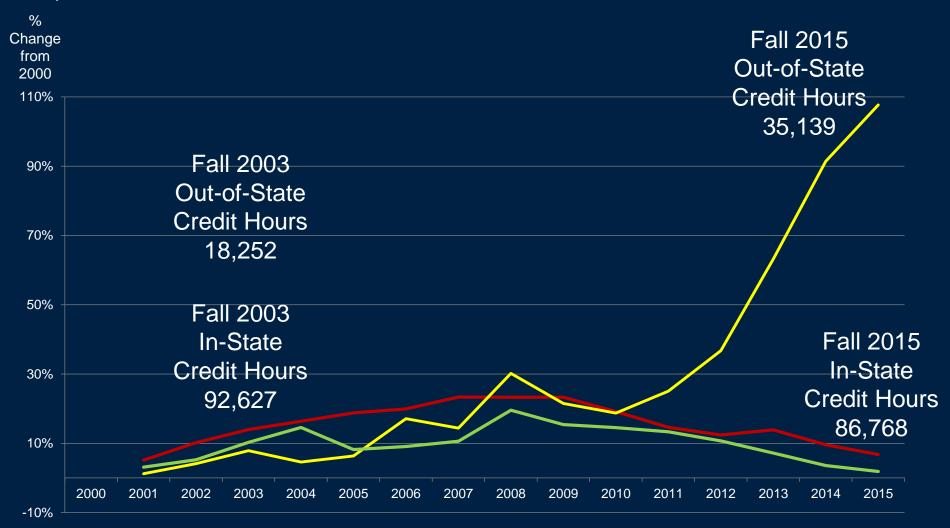


UMaine Undergraduate Degree-Seeking Enrollment and Projected Maine High School Graduates (2000–2025)





Unpacking Undergrad In-State/Out-of-State Credit Hours

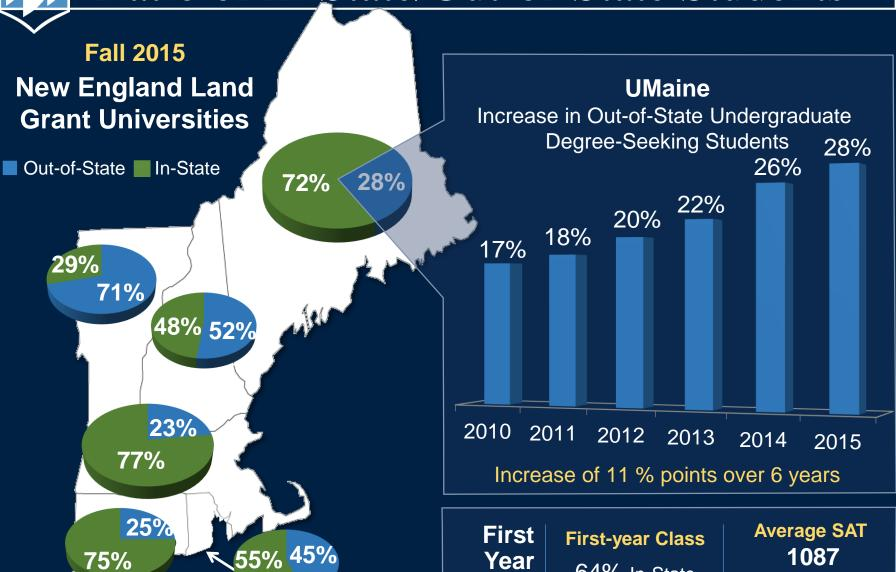


Ugrad Deg. Fall In-State Credit Hours — Ugrad Deg Fall Out-of-State Credit Hours — H.S. Grads (WICHE)

Source: Western Interstate Commission for Higher Education (WICHE, 2012)



Ratio of In-State/Out-of-State Students




First Year Class Profile

First-year Class
64% In-State
36% Out-of-State

1087
Average HS GPA
3.27



Preliminary Enrollment Plan for Fall 2016*

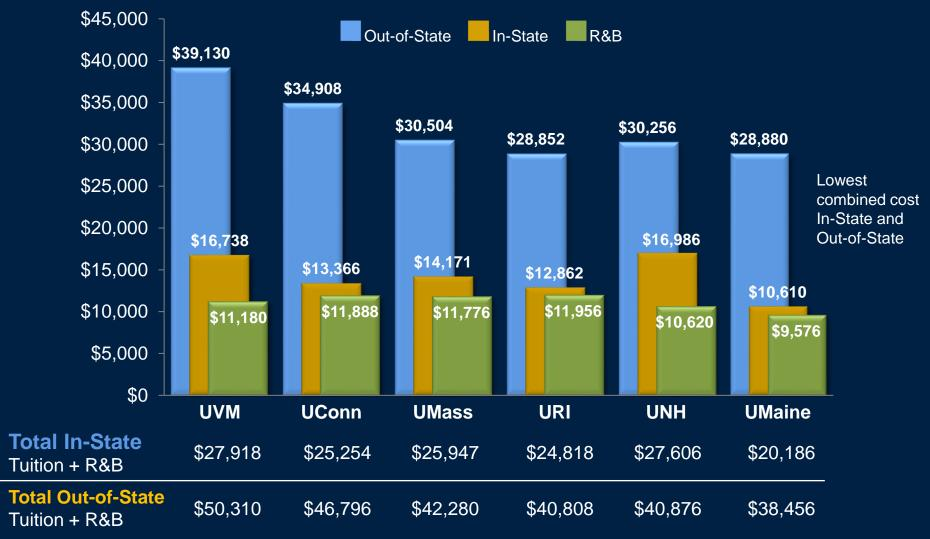


^{*}Estimates – for discussion and consideration



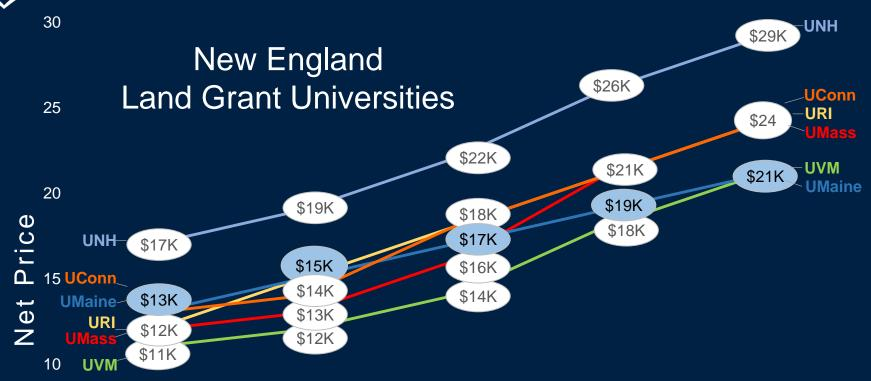
New England Land Grant Universities

2015-2016 UNDERGRADUATE TUITION, FEES, ROOM & BOARD COMPARISON





What Students Actually Pay for College



Data reflect students who received financial aid from the federal government. Public school prices are for in-state students. We included schools where the predominant degree granted is a four-year bachelor's degree. Trade-specific schools and religious programs like seminaries and yeshivas were removed. Figures are rounded to the nearest thousand.

Source: Dept. of Education: College Scorecard

\$0-\$30K

\$30-\$48K

\$48-\$75K

\$75-\$110K

\$110K+



Sales/Transfer/

\$17.3M

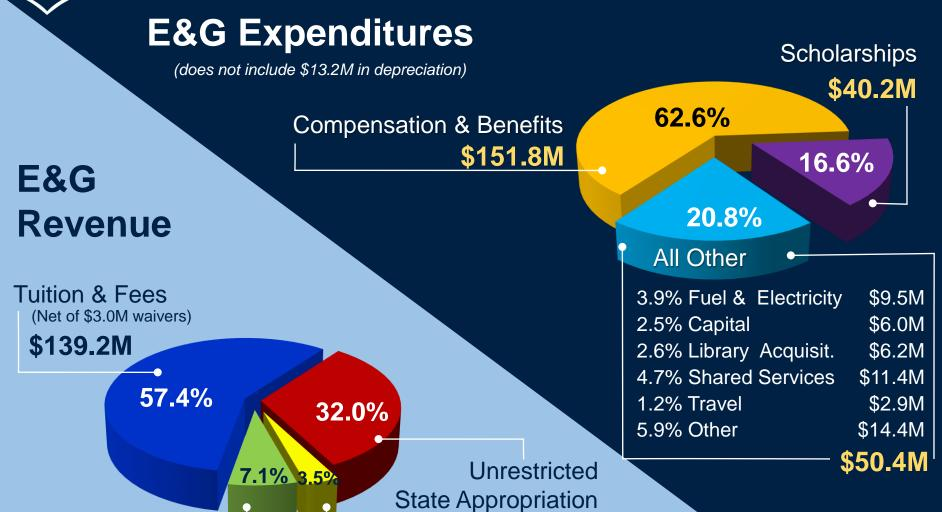
Other

FY16 E&G Revenue & Expense

Indirect Costs

\$8.4M

\$242.4M



\$77.5M



FY17 Projected Costs & Revenue Adjustments

CAMPUS PRIORITIES

Compensation (net of FY16 Base)	\$2,850,000
Utilities	300,000
Signature & Emerging Areas	450,000
Foundational Areas	1,250,000
Other Academic Priorities (Rising Tide, Partner Accommodations, Library Journals, Explorations, Art Museum, etc.)	600,000
Research Incentives	125,000
Financial Aid	2,000,000
	\$7,575,000
Potential Revenue Variance	(3,000,000)

Campus Priorities Gap

\$4,575,000



FY17 Projected Costs & Revenue Adjustments

SYSTEM-WIDE PRIORITIES

University Services NET of incremental State Approp. \$1,757,000

Funded Depreciation 710,000

Insurance 133,000

System-wide Priorities Gap \$2,600,000

Campus Priorities Gap \$4,575,000

Total Gap \$7,175,000



Next Steps

- 1. Refine revenue/expense gap over the next 3 months
- 2. Preliminary gap targets assigned to VP's, Deans, Directors this week
- 3. December 7: FY18 One University financial presentation, Ryan Low
- 4. January 20: Budget Update
- 5. Process for Input
 Web Survey umaine.edu/president
 Email umpresident@maine.edu or
 Email umcbo@maine.edu



Campus Community Survey Questions



Admissions

Campus Life

Academics

Research

About Us

Search

Q

Quicklinks

Office of the President

Home

President's Cabinet

UMaine history

Past UMaine Presidents

Office of the President Staff

FY17 Budget

FEEDBACK FORM

President's Biography

Cultural Affairs Committee

Board of Visitors

Speaking Request Form

UMaine News

Blomberg seeks to increase awareness, monitoring of declining bat populations in Maine

Published: November 5, 2015

Climate change may increase blooming, but not the good kind

Published: October 30, 2015

UMaine to honor veterans with week of events

Welcome to the Office of the President



Welcome to the University of Maine.

Nearly three decades ago, I joined the UMaine community as a faculty member and researcher. I came to UMaine for the opportunities it offered, for the leadership it demonstrated as Maine's flagship university, and the dedication it embodied as the state's land and sea grant institution through its mission of teaching,

umaine.edu/president



