




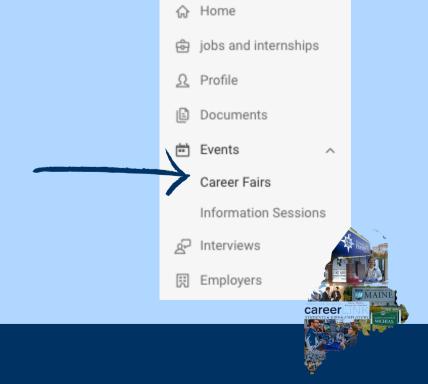
Student Virtual Career Fair Day of Guide



On the day of the fair:

Log in to CareerLink and select Events > Career Fairs to find the event. If you have not registered to attend, do so now.

CareerLink Login
Student/AlumniEmployer
Username:
Password:
Submit forgot your password? new user?
















First, confirm your camera works. Next, upload your most recent resume.

Be aware you may need to download particular software for certain video chat platforms.

Instructions for the video chats will be available once you are invited to chat by a company representative.

Many employers will use Zoom, Microsoft Teams, or













What to Expect

When the fair begins, start by joining company queues.

(This is how you "line up" to chat with a recruiter.)

Please note that the employer status will need to be "online" for you to join their queue.





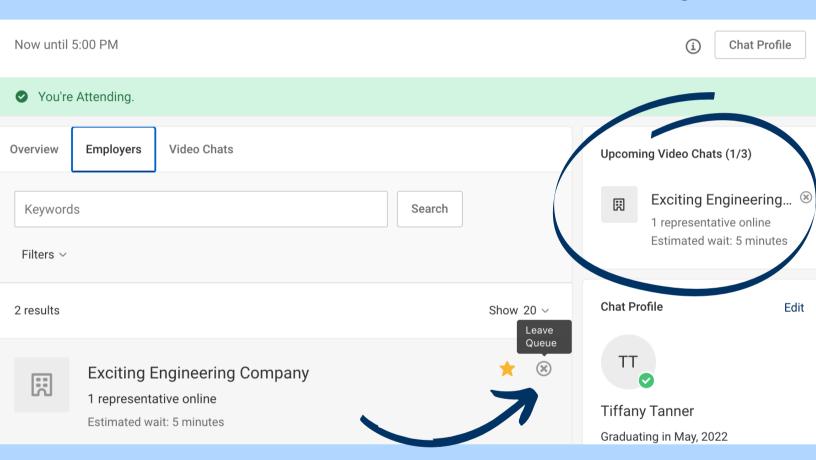








To join a queue, click on the button next to the star. You can leave the queue at any time by clicking the same button. Once joined,"Upcoming Video Chats" and the estimated wait time will be visible on the right.



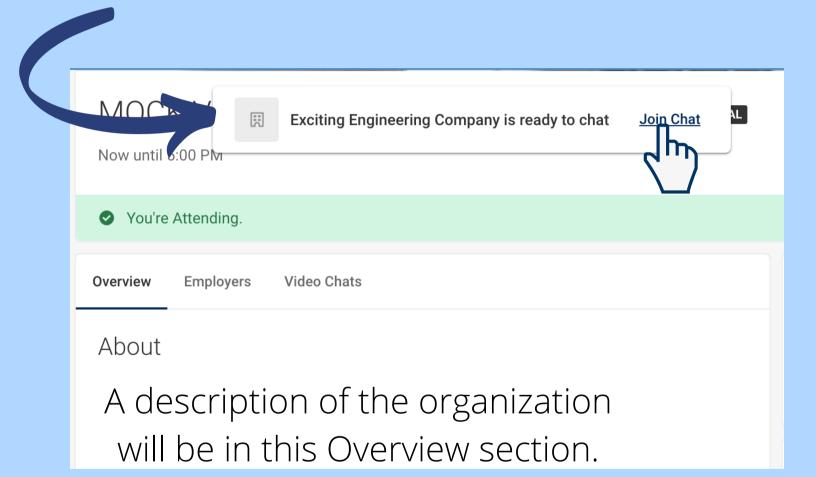
If you do not see an option to join the queue, it means the representative is not currently online. Be patient and keep checking—representatives need breaks too!







Monitor the queue times carefully. When the representative is ready to speak with you, you will receive a pop-up notification inviting you to join the chat.















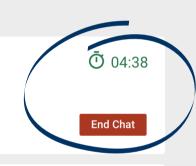
Once you accept the invitation, the instructions to join the video chat will appear. The chat countdown will start once you accept the invitation. Be patient, it may take some time to connect. The employer has the ability to extend the chat time, but you will not see this reflected on your timer.



Exciting Engineering Company *

Sally Supervisor

Chatting Now



Video Chat Instructions

Talk to me through this Zoom link:

Join from PC, Mac, Linux, iOS or Android:

A link to a specific meeting over Zoom, Microsoft Teams, WebEx, GoToMeeting, or other video chat platforms will be provided here.

Having Trouble Connecting?

This spot will include alternate instructions. If you are not able to connect through the video chat link, email or call the representative as instructed here.



SS

Sally Supervisor







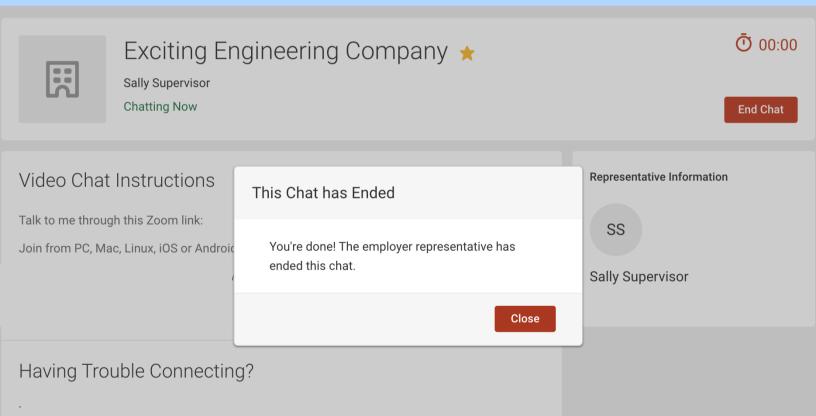




After the Chat

Let the employer end the chat.

You will receive a notification when the chat is over.





Once you hit

submit, you are

finished with your

chat!





You will have the option to take notes after the chat.

These notes are **only** visible to you.

Start Time

Sep 24, 2020 at 10:06 AM

Duration

6 minutes

Representative Information



Sally Supervisor

Notes

These will only be visible to you

Very interested in this company. Send thank you email.



Cancel

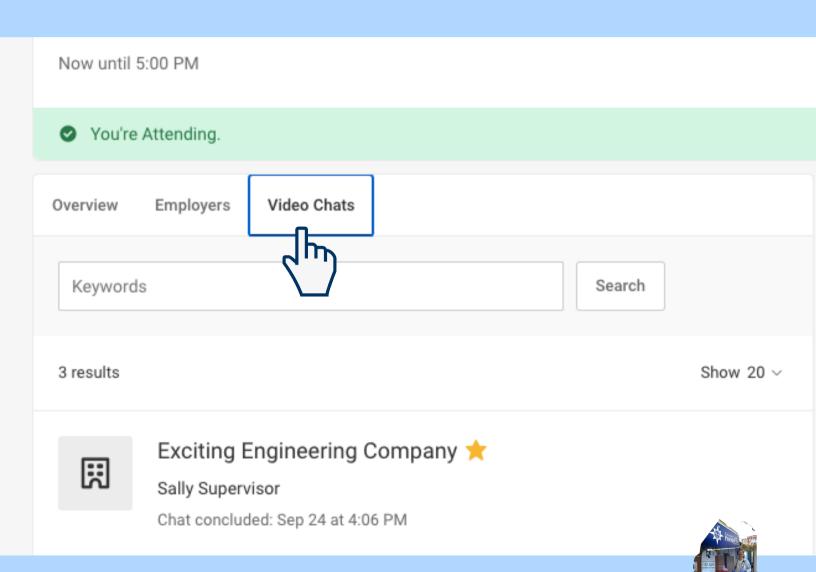








To review or edit your notes, simply go the "Video Chats" tab in the main event page and click on the company.













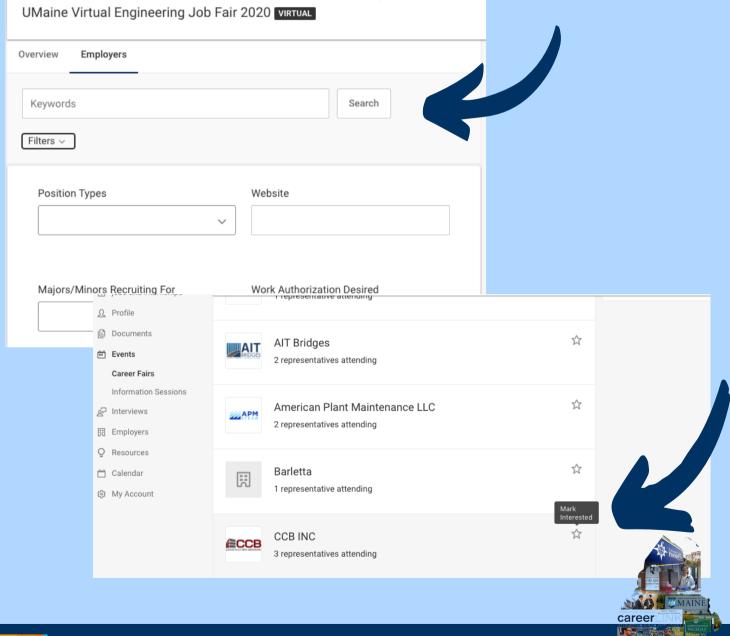
Additional Information

Search to filter companies, by majors and positions.

Star those that interest you. Companies you "star"

will appear at the top of your list when you

click the Employers tab.













Tips for Success

- Ensure you have a stable internet connection and working camera
- Manage your queue times
- Dress professionally
- Treat video chats with employers as mini interviews
- Take notes and record feedback
- Remember to take note of new contacts you receive
- Follow up with thank you emails after the fair

















Fun Fact

If there are multiple representatives for a company, you can pick the representative with the shortest queue time. You can leave and join another queue at any time.















5748 Memorial Union, Room 300 Orono, ME 04469-5748 Phone: 207.581.1359 | Fax: 207.581.3003

> umainecareercenter@maine.edu umaine.edu/career

Special Thanks to these Supporters and Friends:















Bath Iron Works















🐠 Texas Instruments

Huhtamaki









