## **MBS Enrollment Dashboard**

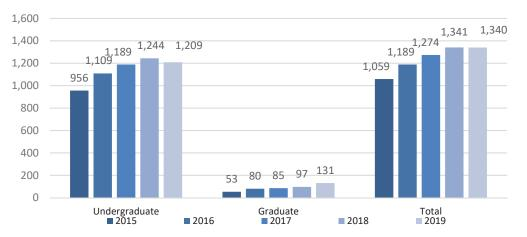


Figure 1 Total Majors 2015-2019

Figure 2 Degrees Conferred by Major, Undergraduate

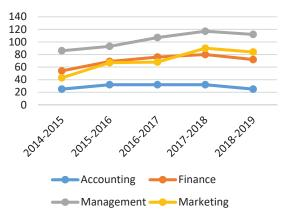
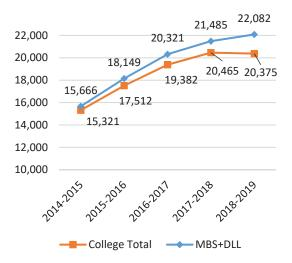


Figure 5 Student Credit Hours



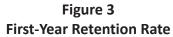


Figure 4 Four-Year Graduation Rates

